Blumenfeld's Alpha-Phonics Phonogram Cards

For free non-commercial educational purposes

Copyright © 1999, 2009, 2021 by Donald L. Potter www.donpotter.net

A a

a: $\underline{a}t$, $\underline{a}te$, $f\underline{a}ther$, $b\underline{a}ll$. $/\check{a}/$ $/\check{a}/$ $/\check{a}/$ Alpha-Phonics Phonogram Card 1 (Step 1) Copyright © 2009 by Donald L. Potter

Mm

m: mom /m/ Alpha-Phonics Phonogram: Card 2 (Step 1) Copyright © 2009 by Donald L. Potter

Nn

n: <u>n</u>oo<u>n</u> /n/

Alpha-Phonics Phonogram: Card 3 (Step 1) Copyright © 2009 by Donald L. Potter

s: \underline{s} at, a \underline{s} . /s/ /z/ Alpha-Phonics Phonogram: Card 4 (Step 1) Copyright © 2009 by Donald L. Potter

t: \underline{tot} /t/ WISE OWL Phonogram: Card 5 (step 1) Copyright © 2009 by Donald L. Potter



x: a \underline{x} . /ks/ Alpha-Phonics Phonogram: Card 6 (Step 1) Copyright © 2009 by Donald L. Potter

H h

h: <u>h</u>at /h/

Alpha-Phonics Phonogram: Card 7 (Step 1) Copyright © 2009 by Donald L. Potter

d: \underline{dad} /d/ Lowercase starts with a circle Alpha-Phonics Phonogram: Card 8 (Step 1) Copyright © 2009 by Donald L. Potter





w: \underline{w} ax. /w/ Alpha-Phonics Phonogram: Card 9 (Step 1) Copyright © 2009 by Donald L. Potter

l: la \underline{p} , pa \underline{l} . /l/ Alpha-Phonics Phonogram: Card 10 (Step 1) Copyright © 2009 by Donald L. Potter

Bb


b: \underline{Bob} /b/ Lowercase b starts with a line. Alpha-Phonics Phonogram: Card 11 (Step 1) Copyright © 2009 by Donald L. Potter

C


c: \underline{c} at \underline{c} ity /k/ /s/ C says /s/ with e, I, or y. Alpha-Phonics Phonogram: Card 12 (Step 1) Copyright © 2009 by Donald L Potter

Gg

g: $\underline{g}um\ \underline{g}em\ /g/\ /j/\ G$ usually says /j/ with e, i, or y. Alpha-Phonics Phonogram: Card 13 (Step 1) Copyright © 2009 by Donald Potter



j: jet /j/ Alpha-Phonics Phonogram: Card 14 (Step 1) Copyright © 2009 by Donald Potter



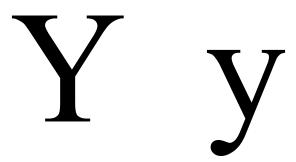
f: \underline{f} an /f/ Alpha-Phonics Phonogram: Card 15 (Step 1) Copyright © 2009 by Donald Potter

p: \underline{pop} /p/ Alpha-Phonics Phonogram: Card 16 (Step 1) Copyright © 2009 by Donald Potter

r: \underline{roar} /r/ Alpha-Phonics Phonogram: Card 17 (Step 1) Copyright © 2009 by Donald Potter



v: \underline{v} an /r/ Alpha-Phonics Phonogram: Card 18 (Step 1) Copyright © 2009 by Donald Potter



y: yes, gym baby by: /y/ /ĭ/, /ē/ /ī/ Alpha-Phonics Phonogram: Card 19 (Step 1) Copyright © 2009 by Donald Potter

Zz

z: <u>z</u>ebra Alpha-Phonics Phonogram: Card 20 (Step 1) Copyright © 2009 by Donald Potter

ck

ck: ba<u>ck</u>

Alpha-Phonics Phonogram: Card 21 (Step 1) Copyright © 2009 by Donald Potter



qu: <u>qu</u>ack

Alpha-Phonics Phonogram: Card 22 (Step 1) Copyright © 2009 by Donald Potter

K

k: <u>k</u>id

Alpha-Phonics Phonogram: Card 23 (Step 1) Copyright © 2009 by Donald Potter

E e

e: pet he /ĕ/ /ē/ E is usually silent at the end of English words. Alpha-Phonics Phonogram: Card 24 (Step 2) Copyright © 2009 by Donald Potter

i: $\underline{i}t$, \underline{l} , $tax\underline{i}$ / \check{l} / / \bar{l} / / \bar{e} / I cannot be used at the end of an English Word Alpha-Phonics Phonogram: Card 25 (Step 2) Copyright © 2009 by Donald Potter



o: pot, go, love, do /ŏ/ /ō/ /ŭ/ /oō/ Alpha-Phonics Phonogram: Card 26 (Step 2) Copyright © 2009 by Donald Potter

Uu

u: c<u>u</u>t <u>u</u>se m<u>u</u>sic p<u>u</u>t /ŭ/ /ŭ/ /y \overline{oo} / / \overline{oo} / U cannot be used at the end of a word. Alpha-Phonics Phonogram: Card 26 (Step 2) Copyright © 2009 by Donald Potter



ph: <u>ph</u>one Two-letter /f/ that is a Greek phonogram Alpha-Phonics Phonogram: Card 28 (Step 2) Copyright © 2009 by Donald Potter



th: the thin /th/ /th/

Alpha-Phonics Phonogram: Card 29 (Step 2) Copyright © 2009 by Donald Potter

sh

sh: <u>sh</u>ip Two-letter /sh/ that we use at the beginning and end of words. Alpha-Phonics Phonogram: Card 30 (Step 3) Copyright © 2009 by Donald Potter

ch

ch: Two-letter /ch/ \underline{ch} ur \underline{ch} , \underline{sch} ool, \underline{mach} ine /ch/ /k/ /sh/ Alpha-Phonics Phonogram: Card 31 (Step 3) Copyright © 2009 by Donald Potter



wh: wheel Two-letter /wh/that is a backward phonogram. /wh/ Alpha-Phonics Phonogram: Card 32 (Step 3) Copyright © 2009 by Donald Potter

ng

ng: Two-letter ng. sing /ng/ Alpha-Phonics Phonogram: Card 33 (Step 5) Copyright © 2009 by Donald Potter



er: The /ûr/ of her.

Alpha-Phonics Phonogram: Card 34 (Step 5) Copyright © 2009 by Donald Potter

tch

tch: catch Three-letter /ch/

Alpha-Phonics Phonogram: Card 35 (Step 5) Copyright © 2009 by Donald Potter

dge

dge: edge Three-letter /j/

Alpha-Phonics Phonogram: Card 36 (Step 5) Copyright © 2009 by Donald Potter



ay: day Two-letter $/\bar{a}/$ that we do use at the end of words. Alpha-Phonics Phonogram: Card 37 (Step 7) Copyright © 2009 by Donald Potter



ai: mail Two-letter /i/ that we do not use at the end of words because English words do not end with i.

Alpha-Phonics Phonogram: Card 39 (Step 7) Copyright © 2009 by Donald Potter



ey: $key = \frac{1}{4} / \frac{1}{4} / \frac{1}{4}$ that we do use at the end of words. Alpha-Phonics Phonogram: Card 39 (Step 7) Copyright © 2009 by Donald Potter

ei

ei: protein reign /ē/ /ā/ that we do not use at the end of words because English words do not end with i.

Alpha-Phonics Phonogram: Card 40 (Step 7) Copyright © 2009 by Donald Potter

eigh

eigh: eight Four-letter /ā/

Alpha-Phonics Phonogram: Card 41 (Step 7) Copyright © 2009 by Donald Potter



au: h<u>au</u>l /ô/ Alpha-Phonics Phonogram: Card 42 (Step 7) Copyright © 2009 by Donald Potter



aw: p<u>aw</u> /ô/

Alpha-Phonics Phonogram: Card 43 (Step 7) Copyright © 2009 by Donald Potter



ar: c<u>ar</u> /är/ Alpha-Phonics Phonogram: Card 44 (Step 7) Copyright © 2009 by Donald Potter



ee: b<u>ee</u> /ē/

Alpha-Phonics Phonogram: Card 45 (Step 8) Copyright © 2009 by Donald Potter



ea: b<u>ead</u> h<u>ead</u> b<u>ea</u>r /ē/ /ĕ/ /ā/ Alpha-Phonics Phonogram: Card 46 (Step 8) Copyright © 2009 by Donald Potter



ie: f<u>ie</u>ld p<u>ie</u> /ē/ /ī/

Alpha-Phonics Phonogram: Card 47 (Step 8) Copyright © 2009 by Donald L. Potter

igh: Three-letter /ī/ light Alpha-Phonics Phonogram: Card 48 (Step 8) Copyright © 2009 by Donald L. Potter

ough

ough: ought, thought, through $/\hat{o}//\bar{o}$ / $/\bar{o}$ / $/\bar{o}$ / Alpha-Phonics Phonogram: Card 49 (Step 9) Copyright © 2009 by Donald L. Potter

augh

augh: caught

Alpha-Phonics Phonogram: Card 50 (Step 9) Copyright © 2009 by Donald L. Potter

gh

gh: ough /f/

Alpha-Phonics Phonogram: Card 52 (Step 9) Copyright © 2009 by Donald L. Potter

oa

oa: b<u>oa</u>t

Alpha-Phonics Phonogram: Card 53 (Step 9) Copyright © 2009 by Donald L. Potter



ow: cow snow /ou// \bar{o} / Alpha-Phonics Phonogram: Card 53 (Step 9) Copyright © 2009 by Donald L. Potter



ow: toe $/\bar{0}/$ Alpha-Phonics Phonogram: Card 54 (Step 9) Copyright © 2009 by Donald L. Potter



oo: food good door blood /oo/ /o/ /o/ /o/ /o/ /o/ /o/ Alpha-Phonics Phonogram: Card 55 (Step 9) Copyright © 2009 by Donald L. Potter



ou: loud, four, soup, should /ou/ /ō/ /ōo/ /ōo/ Alpha-Phonics Phonogram: Card 56 (Step 9) Copyright © 2009 by Donald L. Potter



oy: toy Two-letter /oi/ that we do use at the end of words.

Alpha-Phonics Phonogram: Card 57 (Step 9) Copyright © 2009 by Donald L. Potter



oy: oil Two-letter /oi/ that we do not use at the end of words because English word do not end with i.

Alpha-Phonics Phonogram: Card 58 (Step 9) Copyright © 2009 by Donald L. Potter



ue: gl<u>ue</u>

Alpha-Phonics Phonogram: Card 59 (Step 9) Copyright © 2009 by Donald L. Potter



ui: fr<u>ui</u>t /00/ Alpha-Phonics Phonogram: Card 60 (Step 9) Copyright © 2009 by Donald L. Potter



Alpha-Phonics Phonogram: Card 61 (Step 9) Copyright © 2009 by Donald L. Potter



eu: f<u>eu</u>d /oo/

Alpha-Phonics Phonogram: Card 62 (Step 9) Copyright © 2009 by Donald L. Potter



ir: The /ûr/ of f<u>ir</u>st

Alpha-Phonics Phonogram: Card 63 (Step 10) Copyright © 2009 by Donald L. Potter



ur: The /ûr/ of nurse

Alpha-Phonics Phonogram: Card 64 (Step 10) Copyright © 2009 by Donald L. Potter



wor: The /ûr/ of work

Alpha-Phonics Phonogram: Card 65 (Step 10) Copyright © 2009 by Donald L. Potter

ear

ear: The /ûr/ of early

Alpha-Phonics Phonogram: Card 66 (Step 10) Copyright © 2009 by Donald L. Potter

our

our: The /ûr/ of c<u>our</u>age Alpha-Phonics Phonogram: Card 67 (Step 10) Copyright © 2009 by Donald L. Potter



sc: cons<u>ci</u>ence /sh/ Alpha-Phonics Phonogram: Card 68 (Step 10) Copyright © 2009 by Donald L. Potter



ci: spe<u>ci</u>al /sh/ Alpha-Phonics Phonogram: Card 69 (Step 10) Copyright © 2009 by Donald L. Potter



si: mis \underline{si} on, vi \underline{si} on /sh/ /zh/ Alpha-Phonics Phonogram: Card 70 (Step 10) Copyright © 2009 by Donald L. Potter



ti: na<u>ti</u>on /sh/

Alpha-Phonics Phonogram: Card 71 (Step 10) Copyright © 2009 by Donald L. Potter



xi: anxious /sh/

Alpha-Phonics Phonogram: Card 72 (Step 10) Copyright © 2009 by Donald L. Potter



su: s<u>ur</u>e, trea<u>su</u>re /sh/ /zh/ Alpha-Phonics Phonogram: Card 73 (Step 10) Copyright © 2009 by Donald L. Potter



tu: pic<u>tu</u>re

Alpha-Phonics Phonogram: Card 74 (Step 10) Copyright © 2009 by Donald L. Potter



kn: <u>kn</u>ee /n/

Alpha-Phonics Phonogram: Card 75 (Step 10) Copyright © 2009 by Donald L. Potter



mb: co<u>mb</u> /m/

Alpha-Phonics Phonogram: Card 76 (Step 10) Copyright © 2009 by Donald L. Potter



wr: <u>wr</u>ite /r/

Alpha-Phonics Phonogram: Card 77 (Step 10) Copyright © 2009 by Donald L. Potter

St

st: listen /s/ Alpha-Phonics Phonogram: Card 78 (Step 10) Copyright @ 2009 by Donald L. Potter



ps: <u>ps</u>yche /s/

Alpha-Phonics Phonogram: Card 79 (Step 10) Copyright © 2009 by Donald L. Potter

ed

ed: act<u>ed</u>, call<u>ed</u>, bak<u>ed</u> /ěd/ /d/ /t/ Alpha-Phonics Phonogram: Card 80 (Step 10) Copyright © 2009 by Donald L. Potter